



Learn, refine your skills and focus on your growth.

Dear Students,

Summer has arrived and brought with it your amazing and fun-filled holidays. Summer break

is a well-deserved opportunity to relax and unwind by indulging in various activities. Your

Holiday Homework has been specially designed for you to be creative, innovative and

imaginative while completing your tasks. It will also enable you to recapitulate what was

taught in the classrooms. We hope you will play, learn, research, analyze, experiment,

imagine, think, value, appreciate and above all enjoy during your holidays. Wishing you happy holidays!

Instructions for the students:

- * Do your holiday homework in your respective subject notebooks.
- * Mention date and day when you do your work.
- * Use your creativity and imagination wherever required.
- * Submit your holiday homework when the school re-opens.





Subject: ENGLISH

General Instruction: - Kindly get the printout of the worksheet.

1. eap

Q.1. Arrange the letters and form meaningful words.

2.	ady	
3.	runse	
4.	rea	

5. uailq _____

6. aet

7. fosa _____

8. lalt _____

9. eret _____

10. guyl _____

Q. 2. Read the poem 'Ice Cream Man given in the course book and answer the given questions.

- a) To whom does 'his' refer to in the given lines?
- b) What is a joyful sight for children?
- c) Find the word from the stanza which means the same as 'sight'?
- (i) find (ii) obstruct (iii) view iv) glimpse
- Q.3. Colour the Common and Proper nouns as per the code given below.

A proper noun names specific people, places, things or ideas. A common noun names general things.




विषय-हिंदी

<u>उद्देश्य</u>-

- *शुद्ध उच्चारण के साथ पढ़ने का अभ्यास।
- *शब्दकोश में वृद्धि।
- *सुलेख द्वारा अक्षरों की बनावट में सुधार।

गतिविधियाँ

- * अनावश्यक सामग्री की सहायता से एक और अनेक वचन पर एक प्रोजेक्ट बनाएँ।
- * एक रंगीन A4 सीट पर अग्नि के सदुपयोग और दुरुपयोग पर कुछ पंक्तियाँ लिखे एवं चित्र बनाएँ।
- * कहानी हाथी और दर्जी से संबंधित हाथी और दर्जी का एक-एक पपेट (puppet) बनाएँ एवं कहानी याद करें।






Subject: MATHS

- > Do practice chapter 1, 2, 3 and 4.
- > Learn tables 2 to 15

ACTIVITY 1 - Make a robot by using different geometric shapes



ACTIVITY 2:- ODD AND EVEN POT

STEPS:-

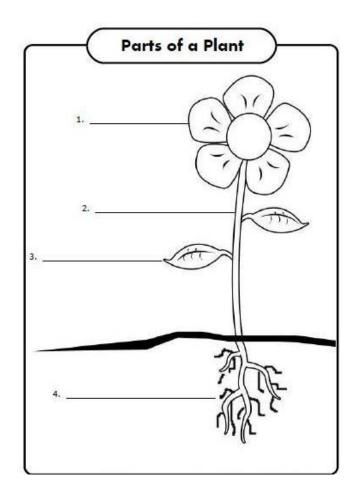
- ➤ Create two pots for Odd and Even numbers on a coloured sheet.
- ➤ Go around in your house taking number suggestions from your family members and friends. (1-200)
- > Write those numbers on different coloured flowers and stick them on a thin hard surface for stability.
- > Segregate those numbers into Odd and Even and stick the flowers inside the correct pot.
- ➤ Link for reference (https://www.youtube.com/watch?v=5aMiAFKL9ts)

Subject: SCIENCE

- Q1. Make a 3-D model on food chain.
- Make sure you label each animal.

Hint: Take reference from Ch-2 of your science book or from these given links.

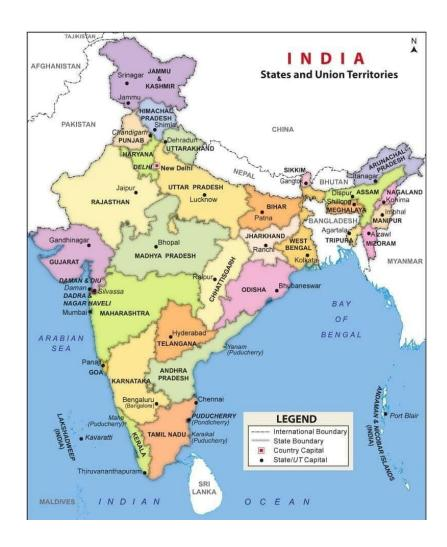
- https://youtube.com/shorts/V7b8tcMQpEY?si=Q2EYH8O1bCJEQjUw
- https://youtu.be/aXbo9eRLb7k?si=XN-2eu--LW66VkqP
- Q2. Find out which form of water is the purest?
- Collect pictures of different forms of water and make a collage of it on A-4 size sheet.
- Q3. Label the given diagram.



Q4. Learn all the syllabus done in the month of April and May.

Subject: SOCIAL SCIENCE

1. Find out names of the states of your 20 classmates and fill them on the political map of India along with their capitals. Also, try to know more about their language, culture, dress and food.



- 2. Collect the pictures of different styles of dressing culture, food and festival of Delhi, Mumbai, Kolkata and Chennai. Make table and paste them on chart paper.
- 3. Prepare a model on major landforms of India. Refer the link (https://youtu.be/MghSSSoZ9Jw?si=xY6cGJgcA6Vf0ea8).
- 4. Learn all the syllabus done in the month of April and May.

Subject: GENERAL KNOWLEDGE

General instruction:

➤ Do these questions in A-4 sheet.

Q.1 Here are some pictures of different expression of face. Can you name them?







.......





- Q.2 Write five Sea animals name.
- Q.3 Write five National trees name.
- Q.4 Identify and unscramble the following building names.



SPITALHO



CHOSOL



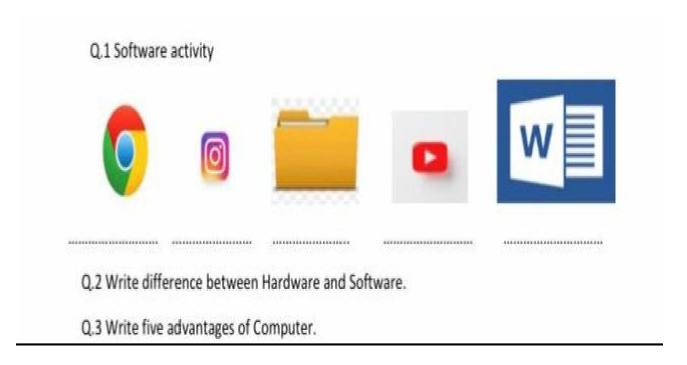
OSTP OFICEF

Q.5 Learn all the syllabus done in the month of April and May.

Subject: I.T

General Instruction:

➤ Do these questions in A-4 sheet.



Subject: ART

- ➤ Make pebble art for father day
- ➤ Refer the link

(https://youtu.be/zLCBfN6vGAw?si=sfGMX6COnz6WV5OS)

